Homographic relation

A file of the Geometrikon gallery by Paris Pamfilos

Every physicist thinks that he knows what a photon is... I spent my life to find out what a photon is and I still don't know it.

Albert Einstein, In E. Hecht Optics I,p.9

Contents

(Last update: 23-12-2022)

1	Homographic Relation	1
2	The group $PGL(2, \mathbb{R})$	3
3	Fixed points of homographic relations	4
4	Fixed points, the case of involution	4
5	Limit points of homographies	5
6	Homographic relations represent projectivities	5
7	Orthogonality for pencils in involution	7
8	Involutions and pencils of circles	8
9	Homography by polars	10
10	General pencil intersecting a line	11
11	Homographic transformations between lines	11
12	Good parameterizations of pencils and conics	13
13	Homography between a conic and a line	14
14	Homography between two conics	14
15	General pencil intersecting a circle	16
16	Three points and a circle through one of them	16

1 Homographic Relation

"Homographic Relation" or *"homography"* between two real variables $\{x, y\}$ is a one-to-one (invertible) function y = f(x) involving algebraic operations only between the variables

 $\{x, y\}$. The one-to-one and the algebraic requirements imply that the relation has the form.

$$y = \frac{ax+b}{cx+d}$$
, with $ad - bc \neq 0 \quad \Leftrightarrow \quad cxy - ax + dy - b = 0$, (1)

with an inverse function of the same kind

$$x = \frac{dy - b}{-cy + a} \,. \tag{2}$$

The graph of the function is a rectangular hyperbola (see figure 1). This is the only kind of quadratic curve that represents an invertible real function of the "*extended real line*" to itself. By "*extended real line*" I mean the real line \mathbb{R} , to which an additional point "*at infinity*", denoted by ∞ has been added. In the following the terms "*number*" and "*point*" are used interchangeable to denote elements of the *extended real line*.

Besides the *"group property"* discussed in the next section, the other main properties of a homographic relation are the following.

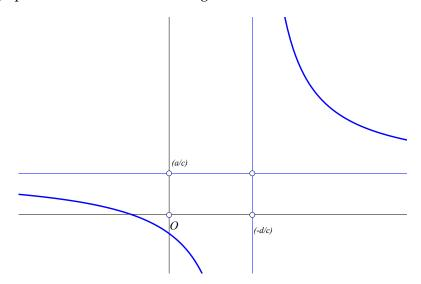


Figure 1: Function y = (ax + b)/(cx + d) representing a homographic relation

1. They preserve the cross ratio $(pq; uv) = \frac{p-u}{q-u} : \frac{p-v}{q-v}$. This means that for

$$p' = f(p), q' = f(q), \ldots \Rightarrow (p'q'; u'v') = (pq; uv).$$

- 2. They are distinguished in "*involutive*" i.e. such that $f^2 = e \iff f^{-1} = f$ and "*non-involutive*" (*e* represents the identity function e(x) = x).
- 3. Involutive/non-involutive homographic relations are completely determined by prescribing arbitrarily the values to two/three arbitrary points.
- 4. If a homographic relation f interchanges two points, i.e. there are (x, y) such that f(x) = y and f(y) = x, then f is involutive.

Nr-1 is is an easy calculation resulting to a kind of figure 1.

Nr-2 Non-involutive homographies are determined by their values at three distinguished points. This follows from *nr*-1, by solving the equality of cross ratios

$$(p'q';u'y) = (pq;ux),$$

w.r. to *y* leading to a function y = f(x) as in *nr*-1.

Nr-3+nr-4: The involutive property is equivalent to the symmetry of the hyperbola about the first diagonal (line y = x). This in turn is equivalent with the condition a + d = 0. This is equivalent also to the lying of the center *O* of the hyperbola on the first diagonal. *"Involutive homographies"* are determined by their values at two points. This is seen most easily from equation 1. The homographic relation obtains in this case the form.

$$Axy + B(x + y) + C = 0.$$
 (3)

This determines the coefficients {*A*, *B*, *C*}, uniquely up to a multiple, by prescribing two pairs { $(x_1, y_1), (x_2, y_2)$ }.

Theorem 1. Any homography is the composition of two involutions.

In fact, consider a homography y = f(x) = (ax + b)/(cx + d) and for an arbitrary triple of points {p, q, r} the images {p' = f(p), q' = f(q), r' = f(r)}, which, according to *nr-3*, completely determine f. We adopt the notation g : (xy)(uv) for an involution completely determined, according to *nr-3*, by the requirement to interchange the members of the pairs {(x, y), (u, v)} ([Cox87, p.47]). We can define, using again *nr-3*, the two involutions.

$$I_1: (pq')(qp')$$
 and $I_2: (p'q')(r's)$ where $s = I_1(r)$. (4)

and see that $f = I_2 \circ I_1$:

$$p \stackrel{I_1}{\mapsto} q' \stackrel{I_2}{\mapsto} p', \qquad q \stackrel{I_1}{\mapsto} p' \stackrel{I_2}{\mapsto} q', \qquad r \stackrel{I_1}{\mapsto} s \stackrel{I_2}{\mapsto} r'.$$

2 The group $PGL(2, \mathbb{R})$

Two homographies of the real line y = f(x) and z = g(y) can be "composed" and produce a third homography $z = h(x) = (g \circ f)(x) = g(f(x))$. Assume that to f corresponds the matrix A and to g the matrix B. Then to their composition $h = g \circ f$ corresponds the product matrix $C = B \cdot A$. This means that if

$$y = f(x) = \frac{ax+b}{cx+d} \quad \text{with} \quad A = \begin{pmatrix} a & b \\ c & d \end{pmatrix}, \qquad z = g(y) = \frac{a'y+b'}{c'y+d'} \quad \text{with} \quad B = \begin{pmatrix} a' & b' \\ c' & d' \end{pmatrix}$$

then $z = (g \circ f)(x) = g(f(x)) = \frac{a''x+b''}{c''x+d''} \quad \text{with}$
 $\begin{pmatrix} a'' & b'' \\ c'' & d'' \end{pmatrix} = C = B \cdot A = \begin{pmatrix} a' & b' \\ c' & d' \end{pmatrix} \begin{pmatrix} a & b \\ c & d \end{pmatrix} = \begin{pmatrix} a'a+b'c & a'b+b'd \\ c'a+d'c & c'b+d'd \end{pmatrix}.$

By its definition, a matrix *A* and a non-zero multiple *tA* of the matrix define the same homography

$$y = \frac{(ta)x + (tb)}{(tc)x + (td)} = \frac{ax + b}{cx + d}.$$

Thus, it is not exactly one invertible matrix that corresponds to f but a whole "*line*" of invertible matrices $\{t \cdot A : t \in \mathbb{R}, t \neq 0\}$. We denote this set of matrices by [*A*]. The group $PGL(2, \mathbb{R})$ consists of all these elements $\{[A]\}$ for which the "*multiplication*" is the usual matrix multiplication.

It is instructive to see the formation of the inverse homography and the corresponding matrix, especially in the case of involutions $f^2 = e \quad \Leftrightarrow \quad f^{-1} = f$.

$$y = f(x) = \frac{ax+b}{cx+d}, A = \begin{pmatrix} a & b \\ c & d \end{pmatrix}$$
 or any multiple $tA, t \neq 0,$

with inverse $x = f^{-1}(y) = \frac{dx - b}{-cx + a}$ or any multiple $tA^{-1}, t \neq 0$.

In the case of involution the condition $f = f^{-1}$ translates to the matrix relation

$$\begin{pmatrix} a & b \\ c & d \end{pmatrix} = t \begin{pmatrix} d & -b \\ -c & a \end{pmatrix},$$

which determines a matrix different from (a multiple of) the identity only for t = -1 leading to the condition a + d = 0 characterizing the involutive homographies.

3 Fixed points of homographic relations

Of particular interest are the *"fixed points"* or *"double points"* of such relations, characterized by the equation

$$x = f(x) = (ax + b)/(cx + d).$$
 (5)

This is equivalent to the quadratic equation

$$cx^{2} + (d-a)x - b = 0$$
 with discriminant $D = (a+d)^{2} - 4(ad-bc).$ (6)

"Involutive relations" (a + d = 0) have either no (when ad-bc > 0) or two (when ad-bc < 0) fixed points. This follows from the derivative

$$f'(x) = (ad - bc)/(cx + d)^2.$$

Only hyperbolas representing "decreasing" functions ((ad - bc) < 0) meet the first diagonal.

Exercise 1. If the homographic relation (5) has two fixed points $\{A(0), B(k)\}$ show that the cross ratio (XY; AB) for $\{X(x), Y(y)\}$ is constant and equal to d/a.

Hint: $f(0) = 0 \implies b = 0$, and $k = f(k) \implies k = (a - d)/c$. Then, using this and (5) into

$$(XY;AB) = \frac{x}{y} : \frac{x-k}{y-k} \implies (XY;AB) = \frac{d}{a}$$

4 Fixed points, the case of involution

Assume *f* is an involution and there are two different, real or imaginary fixed points $\{x_1, x_2\}$. Then, since *f* preserves the cross ratio, for any other point $x_3, x_4 = f(x_3)$ we have

$$(x_1x_2; x_3x_4) = (f(x_1)f(x_2); f(x_3)f(x_4)) = (x_1x_2; x_4x_3) \quad \Rightarrow \tag{7}$$

$$(x_4 - x_1)/(x_4 - x_2) = -(x_3 - x_1)/(x_3 - x_2)$$
(8)

This means that $(x_3, x_4 = f(x_3)) \sim (x_1, x_2)$ are harmonic conjugate pairs. Thus, we have the theorem.

Theorem 2. Involutions are characterized by the existence of two (real or imaginary) points $\{x_1, x_2\}$, such that for every other point x_3 the image $x_4 = f(x_3)$ is the harmonic conjugate of x_3 with respect to $\{x_1, x_2\}$.

5 Limit points of homographies

Given the homography f(x) = (ax + b)/(cx + d) there are two distinguished values related to the point at infinity of the line on which the homography operates writing

$$f(x) = \frac{a + \frac{b}{x}}{c + \frac{d}{x}} \xrightarrow[x \to \infty]{} \frac{a}{c} = i_f = f(\infty),$$

gives the first limit point which is the image point of the point at infinity. The second limit point is the point *sent* to infinity, or using the inverse function, the point $i_{f^{-1}}$

$$j_f = i_{f^{-1}} = -\frac{d}{c}, f(j_f) = \infty.$$

Using these two points and assuming $c \neq 0$ we see easily that the homographic relation y = f(x) takes the form

$$(x - j_f)(y - i_f) = -\frac{ad - bc}{c^2}.$$
 (9)

The condition $c \neq 0$ is the necessary condition for the "converse" of the next exercise.

Exercise 2. Given are two points $\{X(x), Y(y)\}$ on the line ε . Show that if there exist two points $\{A(a), B(b)\}$ and a constant *c*, susch that the signed distances satisfy the relation

$$AX \cdot BY = c, \tag{10}$$

then $\{x, y\}$ satisfy a homographic relation. Under certain assumptions the converse holds as well, i.e. with the assumption that $\{x, y\}$ satisfy a homographic relation, then there exist points $\{A(a), B(b)\}$, which satisfy (10).

Hint: For the converse, assume that the homographic relation has the form xy+ax+by+c = 0 and see that for u = -b, v = -a, d = ab - c, it takes the form (x - u)(y - v) = d.

6 Homographic relations represent projectivities

The importance of this kind of relations stems from the fact that they represent "*projectivities*" or "*homographies*" or "*homographic transformations*" of one-dimensional projective spaces or "*projective lines*" (see file **Projective Line**).

The standard model of such a line is the "*extended real line*" or "*one-point compactified real line*" of section 1.

Another model of the projective line is a *"range of points"* consisting of points of an euclidean line, in the plane, the space or a higher dimensional euclidean space, to which a point *"at infinity"* has been added.

A third example of projective line is a "*pencil of lines*" or "*range of lines*" of the euclidean plane, consisting of all lines passing from a fixed point A called the "*center*" of the pencil. For this kind of projective line I often use the symbol A^* .

In all these models their points can be described by "classes of pairs" of numbers (x, y) different from (0, 0), two pairs considered in the same class if they define the same "direction", i.e. they satisfy (x', y') = k(x, y), with $k \neq 0$.

The pairs $\{(x, y)\}$ represent "homogeneous coordinates" for these models and a projectivity or homography is described in these coordinates by an invertible matrix:

$$A = \begin{pmatrix} a & b \\ c & d \end{pmatrix} \quad \text{defining} \qquad \begin{pmatrix} x_1' \\ x_2' \end{pmatrix} = A \begin{pmatrix} x_1 \\ x_2 \end{pmatrix} \quad \text{i.e.} \quad \begin{pmatrix} x_1' \\ x_2' \end{pmatrix} = \begin{pmatrix} a & b \\ c & d \end{pmatrix} \begin{pmatrix} x_1 \\ x_2 \end{pmatrix}. \tag{11}$$

The "homographic relation" results then for the corresponding quotients

$$t' := \frac{x_1'}{x_2'}, \quad t = \frac{x_1}{x_2} \quad \Rightarrow \quad t' = \frac{at+b}{ct+d}.$$
 (12)

Homogeneous coordinates of a line ε result also from usual "*line coordinates*" on ε . Latter are defined by fixing two points {*O*, *A*} on ε and defining as *line coordinate* the signed ratio

$$x = \frac{OX}{OA}.$$

The corresponding "homogenization" results by considering pairs of numbers (u, v) such that x = u/v. The pair (u, v) represents then the homogeneous coordinates of the point of the line ε represented also by x. A homographic transformation is then described by

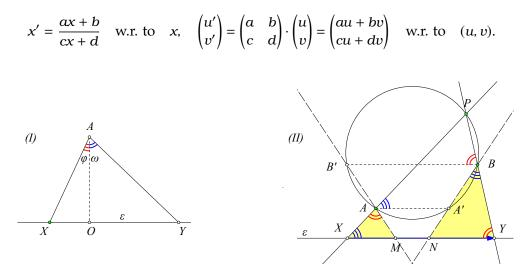


Figure 2: Homographic relation through angle... ... and through circle

Exercise 3. The angle \overline{XAY} of fixed measure and with fixed vertex at point A rotates about A and defines the points of intersection $\{X(x), Y(y)\}$ of its sides with the fixed line ε (see figure 2-(I)). Show that $\{X, Y\}$ are related homographicaly.

Hint: Consider a system of coordinates with origin at the projection *O* of *A* on ε . If the angle is not a right one, apply formula $\tan(\varphi + \omega) = \frac{\tan(\varphi) + \tan(\omega)}{1 - \tan(\varphi) \tan(\omega)}$ and see that $\frac{y - x}{d^2 + xy} = k$, where d = |AO| and $k = \tan(\varphi + \omega)$, where $\varphi + \omega = \chi$ is the fixed measure of the rotating angle. If the rotating angle is right, then $x \cdot y = -d^2$ and the homographic relation is an *"involution"* (i.e. homography *f* satisfying $f^{-1} = f$).

Exercise 4. Point *P* is moving on a fixed circle and the lines {PA, PB}, which pass through two fixed points {A, B} of the circle, intersect line ε at points {X(x), Y(y)} (see figure 2-(II)). Show that {X, Y} are related homographicaly.

Hint: ([Pap96, 24, VII]) Consider the points {A', B'}, at which the parallels of ε from {A, B} intersect the circle a second time. Define the points {M, N}, at which {AB', A'B} intersect ε and show that the product of the signed distances $MX \cdot NY = MA \cdot NB$ is fixed. Finally apply exercise 2.

Exercise 5. Point P is moving on a fixed circle $\kappa(O, r)$ centered at the origin of coordinates and lines {PA, PB}, which pass through two fixed points {A(a, b), B(-a, b)} of the circle lying on a

parallel to the x-axis, intersect this axis at points $\{X(x), Y(y)\}$ (see figure 3). Show that $\{X, Y\}$ are related homographicaly and satisfy

$$axy + r^2(x - y) - ar^2 = 0$$
.

How the more general exercise 4 can be deduced from this special case?

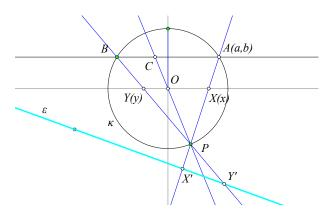


Figure 3: Homographic relation of {*x*, *y*}

Hint: The first part is a simple calculation. For the second part consider the perspectivities $\{f_1, f_2\}$ from points $\{A, B\}$ mapping the *x*- axis to an arbitrary but fixed line ε . If Y = f(X) represents the homographic relation between $\{X, Y\}$, then $Y' = (f_2 \circ f \circ f_1^{-1})(X')$ represents the homographic relation of the points $\{X', Y'\}$.

7 Orthogonality for pencils in involution

Here we handle a simple homography problem concerning a pencil of lines. The pencil consists of all lines emanating from the origin *O* of coordinates in the plane. Assume a Cartesian coordinate system at *O* and let a line through the origin intersect the line x = 1 at a point (1, m). This line is represented by the equation y = mx, and (1, m) are homogeneous coordinates parameterizing the pencil O^* of lines through the origin *O*. By the preceding discussion an involution of this pencil is defined through a function m' = f(m), with f(m) = (am + b)/(cm + d). By the involution condition *d* must be equal to -a and we have the problem:

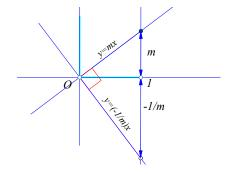


Figure 4: Involutive relation on a pencil of lines

Problem 1. To find the pairs of lines (m, m' = f(m)), which are orthogonal.

If the line corresponding to m' = f(m) is orthogonal to the one corresponding to m, then m' must be equal to -1/m (see figure 4). Thus, in order to locate pairs (m, m') which are orthogonal we must solve the equation

$$-(1/m) = (am + b)/(cm - a) \iff am^2 + (b + c)m - a = 0.$$
 (13)

- 1. If *a* is non-zero, setting (b + c)/a = 2d, we arive at equation $m^2 + 2dm 1 = 0$, wich has always two real solutions m_1, m_2 . Since their product $m_1m_2 = -1$, the two solutions determine the same pair of orthogonals.
- 2. If *a* is zero, then the equation above becomes (b + c)m = 0 i.e. b + c = 0, and f(m) = b/(cm) = -1/m. Thus, in this case we have the special involution "by orhtogonals", in which every line maps to its orthogonal.

The result of this short discussion is next theorem.

Theorem 3. An involution on a pencil of lines either has exactly one pair (m, m') of orthogonal lines or all pairs $\{(m, m')\}$ are orthogonal.

8 Involutions and pencils of circles

As noticed in equation 6 the fixed point equation of the general homographic relation has the discriminant

$$D = (a+d)^2 - 4(ad - bc)$$
(14)

- 1. If D > 0, then there are two real fixed points and the relation is called "hyperbolic".
- 2. If *D* < 0, then there are two imaginary fixed points and the relation is called "*ellip*-*tic*."
- 3. If *D* = 0, then there are two real coincident fixed points and the relation is called *"parabolic"*.

Denoting by $\{x_1, x_2\}$ the two fixed points of the homography x' = f(x), we compute the cross ratio

$$\begin{aligned} (x_1x_2;xx') &= \frac{x_1 - x}{x_2 - x} : \frac{x_1 - x'}{x_2 - x'} = \frac{x_1 - x}{x_2 - x} : \frac{x_1 - (ax + b)/(cx + d)}{x_2 - (ax + b)/(cx + d)} = \\ &= \frac{x_1 - x}{x_2 - x} : \frac{(cx + d)x_1 - (ax + b)}{(cx + d)x_2 - (ax + b)} = \frac{x_1 - x}{x_2 - x} : \frac{(cx_1 - a)x + (dx_1 - b)}{(cx_2 - a)x + (dx_2 - b)} = \\ &= \frac{x_1 - x}{x_2 - x} : \left(\frac{x + (dx_1 - b)/(cx_1 - a)}{x + (dx_2 - b)/(cx_2 - a)} \cdot \frac{cx_1 - a}{cx_2 - a}\right) = \\ &= \frac{x_1 - x}{x_2 - x} : \left(\left(\frac{-x + (dx_1 - b)/(-cx_1 + a)}{-x + (dx_2 - b)/(-cx_2 + a)}\right) \cdot \frac{cx_1 - a}{cx_2 - a}\right) = \\ &= \frac{x_1 - x}{x_2 - x} : \left(\left(\frac{-x + x_1}{-x + x_2}\right) \cdot \frac{cx_1 - a}{cx_2 - a}\right) = \frac{cx_2 - a}{cx_1 - a}. \end{aligned}$$

The equality in the last line following from the fact that y = (dx - b)/(-cx + a) represents the inverse f^{-1} of f, which also fixes $\{x_1, x_2\}$.

Last expression is constant, equal to k say. Thus, we have the theorem

Theorem 4. The general homographic relation f(x) = (ax + b)/(cx + d) is characterized by the property

$$(x_1 x_2; x f(x)) = \frac{c x_2 - a}{c x_1 - a} = k, \quad \text{for all pairs} \quad (x, x' = f(x)), \tag{15}$$

where $\{x_1, x_2\}$ are the fixed points of f.

Conversely, the preceding equation, solving for x' = f(x), implies the homographic relation:

$$x' = \frac{x(x_2 - kx_1) - (1 - k)x_1x_2}{x(1 - k) - (x_1 - kx_2)}.$$
(16)

Note the particular value for

$$x = \frac{1}{1-k}(x_1 - kx_2)$$
 producing $\frac{x - x_1}{x - x_2} = k$ and $x' = \infty$. (17)

The particular case of "involutions" corresponds to the constant k = -1. In that case the cross ratio is

$$(x_1x_2;xx') = -1 \quad \Leftrightarrow \quad (x_1 - x)(x_2 - x') + (x_1 - x')(x_2 - x) = 0,$$
 (18)

which is equivalent with

$$x' = \frac{x(x_1 + x_2) - 2x_1 x_2}{2x - (x_1 + x_2)}.$$
(19)

Selecting the middle *O* with line coordinate $(x_1 + x_2)/2$ as origin, this equation becomes

$$x' = \frac{r^2}{x}$$
, where $r = \frac{x_1 - x_2}{2}$. (20)

This translates to the

Theorem 5. An involution coincides with the restriction of an inversion I(O, r) on its supporting *line.*

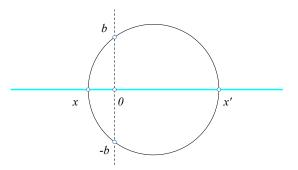


Figure 5: Elliptic involution $xx' = -b^2$ with no real fixed points

From this follows that points {(x, x')} are intersection points of the supporting line with the members of a "*circle-pencil*". The circle pencil being "*hyperbolic*" (ad - bc < 0), "*elliptic*" (ad - bc > 0) or "*parabolic*" (ad - bc = 0), which is in accordance with the naming conventions at the beginning of the section. Notice that in the elliptic case, of two imaginary fixed points, { $a \pm ib$ }, the radius $r^2 = -b^2$ and the "*inversion*" must be considered in the complex domain. Geometrically then the equation $xx' = -b^2$ has the interpretation of a map of the real line into itself produced by an "*intersecting pencil of circles*", whose circle-members pass all through the points $a \pm ib$ (see figure 5). Notice also that the parabolic pencil cannot occur in the case of involutions, since per assumption $ad - bc \neq 0$.

9 Homography by polars

Fixing a conic κ and two lines { ε , ζ } we can define a homography using the polars of points $X \in \varepsilon$ w.r.t. the conic. Figure 6 shows the way. For each point $X \in \varepsilon$ the polar p_X

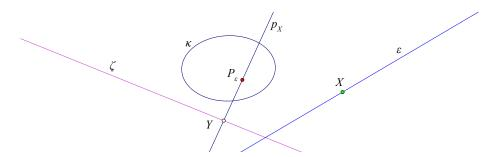


Figure 6: Homography by the polars of $X \in \varepsilon$

of *X* passes through a fixed point, the pole P_{ε} of the line ε and intersects the line ζ at a point *Y*.

Theorem 6. Under the preceding assumptions the map $f : X \mapsto Y$ is a homography.

Proof. A formal proof can be given using the representation of the conic in a projective coordinate system by a symmetric matrix *A*. Denoting by *X* the triple of coordinates of a point of the plane, the polar of this point is a line with coefficients given by the matrix multiplication $p_X = A \cdot X$. The line ε can be described by fixing two points {*B*, *C*} of it and considering its parameterization $X = B + t \cdot C$. The polar p_X is then a linear combination of two particular polars:

$$p_X = AX = (AB) + t \cdot (AC)$$

and the triples {(*AB*), (*AC*)} represent the coefficients of the particular polars { p_B , p_C }, intersecting at the pole P_{ε} of the line. If $Q = (q_1, q_2, q_3)$ are the coefficients of the line ζ , then the intersection points { $Y = \zeta \cap p_X$ } are given in coordinates using the vector product:

$$Q \times AX = (Q \times AB) + t \cdot (Q \times AC) = U + t \cdot V$$
.

Thus, using the homogeneous coordinates of the lines $\{\varepsilon, \zeta\}$ defined respectively by the pairs of points $\{(B, C), (U, V)\}$, this relation between the lines is described by the identity function t' = t, which is a homography as claimed.

Next exercise gives an alternative proof in the case of a circle κ using a composition of two homographies.

Exercise 6. Given are a circle $\kappa(K, r)$ and two lines $\{\varepsilon, \varepsilon'\}$. For every point $X \in \varepsilon$ we correspond the point $Z = \varepsilon' \cap p_X$, where p_X is the "polar" of X w.r. to κ . Show that the correspondence Z = h(X) from ε to ε' is a homography.

Hint: The map Y = f(X) of the line ε onto itself (see figure 7), with $Y = p_X \cap \varepsilon$ is a homography, actually an involution. All lines p_X for $X \in \varepsilon$ pass through the pol P of ε and the intersection $X' = p_X \cap XK$ is the inverse of X relative to κ satisfying $KX \cdot KX' = r^2$. The circle with diameter XY passes through X' is orthogonal to κ and intersects the line KP at a fixed point L. Then, introducing coordinates with origin at $O = \varepsilon \cap KP$ we have $OX \cdot OY = -OL^2 = k$ corresponding to the equation of coordinates $x \cdot y = k$, proving that f is an involution. Then Z = g(Y) is also a "central projection" from P of line ε onto ε' . Hence their composition Z = h(X) = g(f(X)) is a homography.

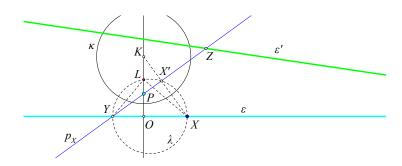


Figure 7: Homography through polars

Remark 1. This special case can be used to give an alternative proof of theorem 6. In fact, a general conic κ can be mapped by an appropriate "*projectivity*" f onto a circle. The lines $\{\varepsilon, \zeta\}$ map then to lines $\{\varepsilon', \zeta'\}$ and the correspondence $g : X \mapsto Y$ by polars of κ maps to a correspondence by polars $h : X' \mapsto Y'$ w.r.t. the circle, which is a homography. Then the correspondence by polars g is a composition $g = f^{-1} \circ h \circ f$, which is a homography too.

10 General pencil intersecting a line

A general "pencil of circles" intersecting a line ε defines an involution on the line. For

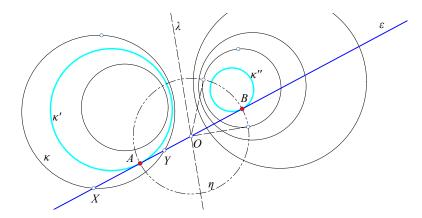


Figure 8: Homography $f : X \mapsto Y$ on line ε

this consider for an $X \in \varepsilon$ the unique circle κ of the pencil through X intersecting again the line at a second point Y. The homographic relation is $f : X \mapsto Y$ (see figure 8). The reason is very simple. Consider the intersection $O = \varepsilon \cap \beta$, where β is the radical axis of the pencil. Then $OX \cdot OY = r^2$ is a constant independent of X. The fixed points of the involution induced on ε are the contact points {A, B} of the two circles { κ', κ'' } of the pencil which are *tangent* to the line ε . Points {A, B} can be located as intersections of ε with the circle η , whose center is O and its radius is the tangent from O to any circle of the pencil.

11 Homographic transformations between lines

Homographic transformations or projectivities of a line onto itself, as explained in section 6, can be generalized also to maps between two *different* lines $\{a, \beta\}$. For this it suffices to adopt two homogeneous coordinate systems $\{(x, y), (x', y')\}$ on the respective lines and

use an invertible matrix:

$$\begin{pmatrix} x'\\y' \end{pmatrix} = \begin{pmatrix} a & b\\c & d \end{pmatrix} \begin{pmatrix} x\\y \end{pmatrix} \quad \Leftrightarrow \quad \left\{ \text{for } t = \frac{x}{y}, t' = \frac{x'}{y'} \right\}, \quad t' = \frac{at+b}{ct+d}.$$
 (21)

Such examples of homographies can be easily constructed using the second description, in which (t, t') represent line coordinates on two lines $\{a, \beta\}$ and passing to their "homogenization" $\{t = u/v, t' = u'/v'\}$, as explained in section 6. Geometrically, this can be done by creating correspondences of the points of a line *a* to the points of a line β involving geometric constructions with intersection points (i) of two lines, (ii) of a line and a conic. Such constructions reduce to relations of the form (21) between corresponding line coordinates $\{t, t'\}$ of the two lines, thus defining homographic transformations between these lines.

A basic first example is the "*central projection*" from a point *P* of a line ε onto a second line ε' (see figure 9). Considering parameterizations along the lines:

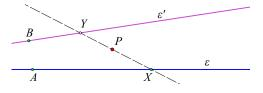


Figure 9: Central projection of ε onto ε' from *P*

$$\varepsilon$$
: $X = A + xE$, ε' : $Y = B + yF$,

we find the relation between $\{x, y\}$ from the collinearity of the points $\{Y, X, P\}$:

$$\begin{vmatrix} b_1 + yf_1 & b_2 + yf_2 & 1 \\ a_1 + xe_1 & a_2 + xe_2 & 1 \\ p_1 & p_2 & 1 \end{vmatrix} = 0 \quad \Rightarrow \quad y = \frac{ax + b}{cx + d}$$

in which

$$a = E \cdot J(B - P),$$
 $b = B \cdot JP + A \cdot J(B - P),$ $c = F \cdot J(E),$ $d = F \cdot J(A - P),$

the dot denoting the "inner product" and J denoting the "+90°-rotation" J(x, y) = (-y, x).

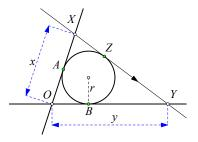


Figure 10: Homographic relation between points of different lines

Exercise 7. *Given is a circle and two tangents to it at points* {A, B}*, intersecting at the point O. Point Z moves on the circle and the tangent to it intersects* {OA, OB} *at points* {X, Y}*. Show that* {X, Y} *are related homographicaly (see figure 10).*

Hint: The radius *r* of the circle can be expressed through (see file **Tritangent circles**):

$$r^{2} = \frac{|OA||AX||BY|}{|OA| + |AX| + |BY|} = \frac{a(x-a)(y-a)}{a + (x-a) + (y-a)} \quad \Leftrightarrow \quad y = (a^{2} + r^{2})\frac{x-a}{ax - (a^{2} + r^{2})},$$

where a = |OA| and the systems of coordinates on {OA, OB} have their origin at O.

The discussion in section 2 on compositions of homographies generalizes in part to homographies between different lines and the composition $g = f_2 \circ f_1$ of two homographies between different lines $a \xrightarrow{f_1} \beta \xrightarrow{f_2} \gamma$ is a homography $g : a \to \beta$. Also, representing $\{f_1, f_2\}$ with matrices $\{A, B\}$ we obtain the representation of g with the product matrix C = BA.

12 Good parameterizations of pencils and conics

Homographic relations are intimately connected with so called "*good*" parameterizations of pencils of lines (through a fixed point *A*) and also with "*good*" parameterizations of conics ([Ber87, II, p.173]). A good parameterization of the pencil *A*^{*} of lines through the point *A* is defined by fixing a line ε not containing *A* and considering as a parameter of a line $\zeta \in A^*$ its intersection $X = \varepsilon \cap \zeta$ (see figure 11). Using a projective coordinate

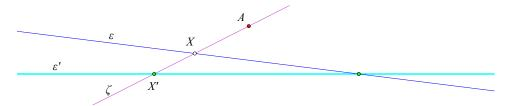


Figure 11: Good parameterization $\zeta \mapsto X = \varepsilon \cap \zeta$ of the pencil A^*

system of ε we associate then to ζ the coordinate x of X. From the discussion in section 11 follows, that if we use instead of ε another line ε' , then the corresponding coordinates $\{x, x'\}$ are related by a homographic relation x' = (ax + b)/(cx + d).

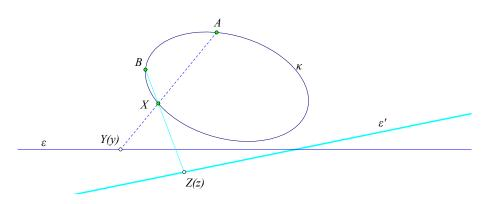


Figure 12: Good parameterization $X \mapsto Y = \varepsilon \cap AX$ of the conic κ

A "good" parameterization of a conic κ is reminiscent of the "stereographic projection" of the circle onto a line. The pattern is the same: We fix a point A on κ and a line ε not containing A. For every other point $X \in \kappa, X \neq A$ we associate the point $Y = AX \cap \varepsilon$ of the line. Fixing a projective coordinate system on ε we finally associate to X the coordinate y of Y (see figure 12). We call A the "pole" and ε the axis of the good parameterization. Changing to another pole and axis $\{B, \varepsilon'\}$ and a projective coordinate system on ε'

we obtain another good parameterization, related to the first by a homographic relation z = (ay + b)/(cy + d). This is guaranteed by the theorem of Chassles Steiner characterizing the conics by just this property, i.e. that the two good parameterizations are related by such a homography ([Cox87, p.77]):

Theorem 7 (Chassles-Steiner theorem). A homographic relation $\{f : A^* \to B^*\}$ between two pencils of lines through two distinct points $\{A, B\}$ produces through the intersection points of corresponding lines $\{X = \zeta \cap f(\zeta), \zeta \in A^*\}$ a conic κ passing through $\{A, B\}$ (see figure 12). Conversely, two good parameterizations of the conic κ with poles/axes respectively $\{A, \varepsilon\}, \{B, \varepsilon'\}$ define coordinates $\{y, z\}$ of the same point $X \in \kappa$ related by homographic relation z = (ay + b)/(cz + d).

13 Homography between a conic and a line

Good parameterizations can be used to define a "homography between a conic and a line" $f : \kappa \to \varepsilon$. In fact, we say that f is such a homography if there is a good parameterization $\sigma : \kappa \to \eta$ such that the composition of the maps $f' = f \circ \sigma^{-1} : \eta \to \varepsilon$ (see figure 13) is a homography. If this is true for σ then it is true also for any other good parameterization σ is a homography.

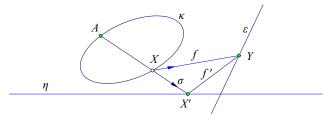


Figure 13: Homography $f : \kappa \to \varepsilon$ from a conic to a line

terization $\tau : \kappa \to \eta'$. This because $f'' = f \circ \tau^{-1} = f \circ \sigma^{-1} \circ \sigma \circ \tau^{-1} = f' \circ (\sigma \circ \tau^{-1})$ and, by theorem 7, $\sigma \circ \tau^{-1}$ is a homography from η' to η so that the composition with f' is also a homography from η' to ε .

By this definition a good parameterization $\tau : \kappa \to \varepsilon$ of κ becomes also a homography between the conic κ and the line ε . To satisfy the formal definition for it, it suffices to consider as σ appearing in the definition the same map $\sigma = \tau$, the composition f' becoming then the identity $e = \tau \circ \tau^{-1}$ on line ε .

14 Homography between two conics

Essentially the same method used in the preceding section, in order to define a homography between a conic and a line, can be used also for the definition of the "homography between two conics". We define a map of this kind between two conics $f : \kappa \to \hat{\eta}$ by requiring the existence of two good parameterizations $\sigma : \kappa \to \varepsilon$ and $\tau : \hat{\eta} \to \eta$, such that the composition $f' = \tau \circ f \circ \sigma^{-1} : \varepsilon \to \eta$, called "representation" of f w.r.t. { σ, τ }, is a homography (see figure 14) between the lines ε and η .

Again if there exist two good parameterizations { σ , τ } satisfying the above condition, then, by an argument similar to that of the preceding section, we see that the condition is valid by considering any other two parameterizations { σ' , τ' } in the definition of the homography.

I am not going to develop here the whole theory of "*conic homographies*". This is done in some detail in the file **Conic Homographies**. Here I discuss only three special examples. The first is a trivial one: the identity $e: \kappa \to \kappa$, e(X) = X, for every $X \in \kappa$.

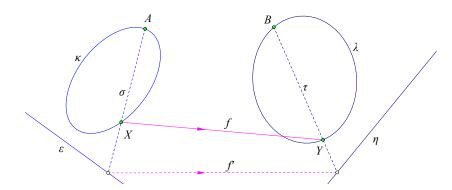


Figure 14: Homography f between two conics and its representation f'

For two good parameterizations { σ , τ } of κ the composition $e' = \tau \circ e \circ \sigma^{-1} = \tau \circ \sigma^{-1}$ is a homography between two lines according to theorem 7. Thus, the identity e of κ onto itself is a homography between conics.

The second example, perhaps the most prominent conic homography, is the "harmonic homology", defined by a point or a line. In fact, given a conic κ and fixing a point $A \notin \kappa$ the harmonic homology f_A is a conic homography of κ onto itself that associates to each point $X \in \kappa$ of the conic the harmonic conjugate $Y \in \kappa$ point X w.r.t. (A, X_A) , where X_A is the intersection of the line XA with the polar ε_A of A w.r.t. the conic (see figure 15). To show that $Y = f_A(X)$ is a homography fix a point $B \in \kappa$ and the line AB intersecting

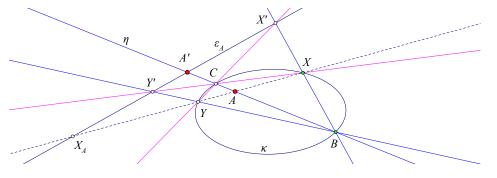


Figure 15: dd

a second time κ at *C*. Consider also the good parameterizations { σ_B , σ_C } mapping each $X \in \kappa$ respectively to $X' = \varepsilon_A \cap BX$ and $X'' = \varepsilon_A \cap CX$. Due to the property of the polar to produce collinear points { $X' = \sigma_B(X), C, Y$,} the harmonic homology f_A can be written $f_a = \sigma_C^{-1} \circ \sigma_B$ and can be represented using twice σ_B

$$f'_A = \sigma_B \circ f_A \circ \sigma_B^{-1} = \sigma_B \circ (\sigma_C^{-1} \circ \sigma_B) \circ \sigma_B^{-1} = \sigma_B \circ \sigma_C^{-1},$$

which, according to the first example, is a line homography of the line ε_A onto itself. We notice that f_A is "*involutive*", i.e. it coincides with its inverse $f_A^{-1} = f_A$ or equivalently $f_A(f(A(X))) = X$ for every $X \in \kappa$.

The third example is a special case of the previous one, in which the conic κ is replaced by a circle and the point *A* lies outside the κ . In this case the harmonic homology has two fixed points. We discuss this in the next section.

15 General pencil intersecting a circle

An intersecting or non-intersecting "*pencil of circles*" \mathcal{P} defines through the intersection points {*X*, *X*'} of its circle-members { $\eta \in \mathcal{P}$ } with a fixed circle κ a harmonic homology (involution) on κ . To see this, consider for an $X \in \kappa$ the unique circle $\eta \in \mathcal{P}$ of the pencil through *X* intersecting again the circle at a second point *X*'. The homographic relation is $f : X \mapsto X'$ (see figure 16).

The reason for this is very simple. Consider the intersection $F = \zeta \cap XX'$, where ζ is the radical axis of the pencil \mathcal{P} . Point F does not depend on the particular circle-member $\eta \in \mathcal{P}$ of the pencil. It is the same for all circles of the pencil, since taking another circle $\eta' \in \mathcal{P}$ of the pencil the radical axis of $\{\zeta, \eta'\}$ must pass through F too. Thus, drawing the two tangents $\{FX_1, FX_2\}$ to κ from F, real or imaginary, the transformation $X \mapsto X'$ coincides with the inversion f with center F and power $|FX_1|^2$. This in turn coincides with the "harmonic homology" of κ with fixed point F and axis the "polar" $\hat{\eta}$ of F w.r.

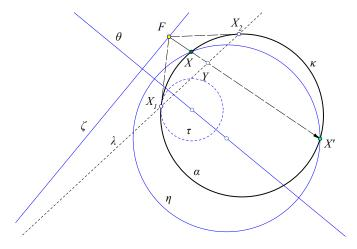


Figure 16: Involution $f : X \mapsto X'$ on the circle κ

to κ . The fixed points of this homography induced on κ by the pencil \mathcal{P} are the contact points {*X*₁, *X*₂}, real or imaginary, of the two tangents.

16 Three points and a circle through one of them

Consider a circle κ passing through one vertex, *A* say, of the triangle *ABC*. Each point *P* of the circle defines two circles { $\kappa_B = (BAP)$, $\kappa_C = (CAP)$ } (see figure 17).

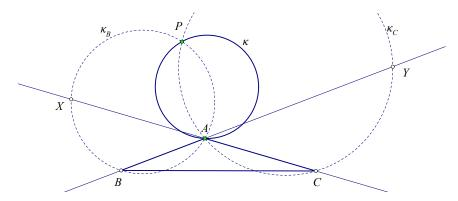


Figure 17: Homography defined by the triangle *ABC* and the circle κ

Theorem 8. The second intersection points $\{X, Y\}$ of the circles respectively $\{\kappa_B, \kappa_C\}$ with the lines $\{AC, AB\}$ define points $\{X, Y\}$ homographically related.

Proof. A short proof can be given by transforming the configuration through an inversion X' = f(X) w.r.t. a circle v(A, r) centered at A and with arbitrary radius r. Such an inversion transforms the circles { $\kappa, \kappa_B, \kappa_C$ } to corresponding lines { μ, μ_B, μ_C } and the points {B, C, P, X, Y} respectively to points {B', C', P', X', Y'} as shown in figure 18. In this con-

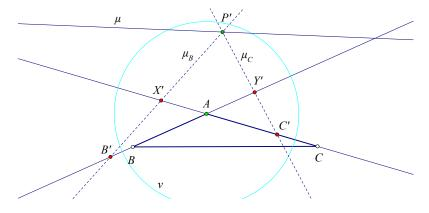


Figure 18: After the inversion w.r.t. v(A, r)

figuration {*P*'} varies on μ and the variable lines { μ_B, μ_C } pass through the fixed points {*B'*, *C'*} and define on *AC*, *AB* respectively the points {*X'*, *Y'*}, which are homographicaly related. This because the map $X' \mapsto Y'$ is the composition $f = f_2 \circ f_1$ of the perspectivity f_1 from *B'* of line *AC* to line μ and the perspectivity f_2 from *C'* of line μ to line *AB*. Thus, considering the signed distances from *A* as coordinates {*x*, *y*} on lines {*AC*, *AB*}, the coordinates of *X'*, *Y'* are related by a function of the form y' = (ax' + b)/(cx' + d). Expressing these by the coordinates of the inverse points { $x' = r^2/x$, $y' = r^2/y$ } we see that {*x*, *y*} are related by a function of the form

$$\frac{r^2}{u} = \frac{a(r^2/x) + b}{c(r^2/x) + d} \quad \Leftrightarrow \quad y = r^2 \frac{cr^2 + dx}{ar^2 + bx},$$

which is indeed a homographic relation.

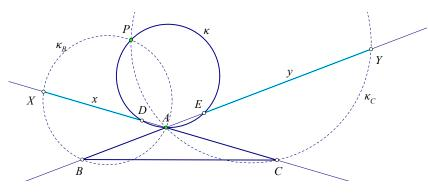


Figure 19: {x = DX, y = EY} have constant product xy

Corollary 1. With the notation and assumptions of this section and denoting by $\{D, E\}$ the second intersection points of the circle κ respectively with lines $\{AC, AB\}$, the signed distances $\{x = DX, y = EY\}$ satisfy xy = k with k constant (see figure 19).

Proof. In fact, changing the coordinate origins from *A* to *D* for line *AC* and from *A* to *E* for line *AB* changes the homography of theorem 8 to an other homography

$$y = (a'x + b')/(c'x + d').$$

It is then easy to see that for *P* tending to *D* the variables $\{x \to 0, y \to \infty\}$ and for *P* tending to *E* the variables $\{x \to \infty, y \to 0\}$. These conditions imply a' = d' = 0 and prove the corollary.

Corollary 2. The value of the preceding constant is $k = BE \cdot CD$.

Proof. Consider the circle κ_0 circumscribing the triangle *ABC*. This intersects the circle κ besides point *A* also at a second point *P*₀. As *P* tends to *P*₀ the two circles { κ_B, κ_C } tend both to coincide with the circle κ_0 and the points {*X*, *Y*} tend to coincide respectively with {*C*, *B*}, thereby proving the corollary (see figure 20).

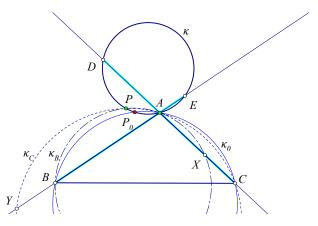


Figure 20: The value of the constant $k = BE \cdot CD$

Theorem 9. With the notation of this section, the lines {XB, YC} intersect at a point Q, which for P varying on the circle κ describes a line parallel to the line DE (see figure 21).

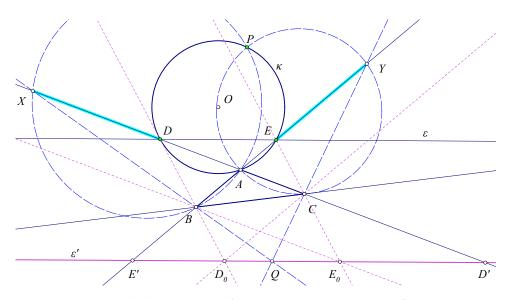


Figure 21: The line ε' locus of intersections { $Q = XB \cap YC$ } for $P \in \kappa$

Proof. The proof results by showing that the locus ε' of Q is one of the lines of a degenerate conic consisting of two intersecting lines. For this we notice first that theorem 8 implies that the two pencils of lines $\{B^*, C^*\}$ are homographically related. Hence by theorem 7 the intersection point $Q = XB \cap YC$ of corresponding lines describes a conic passing through the centers $\{B, C\}$ of the two pencils. We show that this conic passes through four collinear points $\{E', D_0, E_0, D'\}$ obtained for special positions of P on κ and defined as follows (see figure 21).

- 1. *E'* is obtained for $X = A \implies Q = Y \in AB$ and $k = DA \cdot EE'$.
- 2. D' is obtained for $Y = A \implies Q = X \in AC$ and $k = EA \cdot DD'$.
- 3. D_0 is obtained for P = X = D implying that Y goes to infinity on AB and CD_0 becomes parallel to AB.
- 4. E_0 is obtained for P = Y = E implying that X goes to infinity on AC and BE_0 becomes parallel to AC.

From the two first conditions we have $DA \cdot EE' = EA \cdot DD'$ showing that $\{DE, D'E'\}$ are parallel. From (3) we have $\frac{BD_0}{BD} = \frac{AC}{AD} \implies \frac{AC+AD}{AD} = \frac{CD}{AD}$ (*). From the parallelism of $\{DE, D'E'\}$ we have $\frac{BE'+BE}{BE} = \frac{EE'}{BE} = \frac{k}{BE \cdot DA}$ (**). But (*) = (**) since this equation simplifies to $k = CD \cdot BE$ which is true. This implies $\frac{BD_0}{BD} = \frac{BE'}{BE}$ showing that D_0E' is parallel to *DE*. Analogously we show that E_0D' is parallel to *ED*, which completes the proof that the four points are collinear. This implies that the geometric locus of *Q* is a subset of a degenerate conic consisting of the two lines $\{\varepsilon', BC\}$, point *Q* varying on line ε' .

The sequence of the conclusions of the preceding discussion can be reversed and for a given triangle *ABC* and a selected vertex, *A* say, show a means to associate to each line ε of the plane a circle κ_{ε} passing through this vertex.

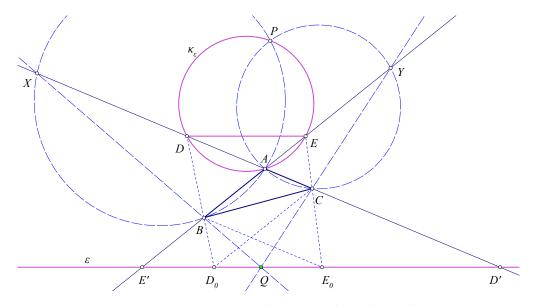


Figure 22: Associating to a line ε a circle κ_{ε} through A

Theorem 10. Given a triangle $\tau = ABC$ and a line ε we consider for each point $Q \in \varepsilon$ the intersections { $X = BQ \cap AC$, $Y = CQ \cap AB$ }. The circles {(ABX), (ACY)} intersect a second time at a point P describing a circle κ_{ε} (see figure 22).

Proof. We start with the homographic relation $f : X \mapsto Y$ of the line *AC* onto *AB*. This is the composition $f = f_2 \circ f_1$ of two central projections: f_1 of the line *AC* to ε with center

B and f_2 of the line ε to *AB* with center *C*. The signed distances {x = AX, y = AY} are seen again, as in the preceding theorem to satisfy the relation $x \cdot y = k$ with $k = CD \cdot BE$. The meaning of the points { D, E, E', D', D_0, E_0 } seen in figure 22 and the related to them properties together with their proofs are the same with the corresponding labels and proofs used in theorem 9. The circle κ_{ε} is now defined as the circumcircle of triangle *DAE*. Applying now the results of theorem 9 we find that for each point *P* of this circle the corresponding point *Q* constructed by that theorem is on the line ε . But the dependence of *Q* from *P* is precisely the inverse of the dependence of *P* from *Q*, thereby showing that *P* is on the circle κ_{ε} .

Remark-2 In [Pam21] we show that the map associating $Q \mapsto P$ is the restriction on the line ε of a Moebius transformation with limit points {*B*, *C*}.

Bibliography

- [Ber87] Marcel Berger. Geometry vols I, II. Springer Verlag, Heidelberg, 1987.
- [Cox87] H Coxeter. Projective Geometry. Springer, New York, 1987.
- [Pam21] P. Pamfilos. Geometric aspects of Moebius transformations. *Inernational Journal of Geometry*, 10:115–122, 2021.
- [Pap96] Georges Papelier. Exercices de Geometrie moderne. Editions Jacques Gabay, 1996.

Related material

- 1. Cross Ratio
- 2. Projective line
- 3. Projective plane
- 4. Tritangent circles

Any correction, suggestion or proposal from the reader, to improve/extend the exposition, is welcome and could be send by e-mail to: pamfilos@uoc.gr